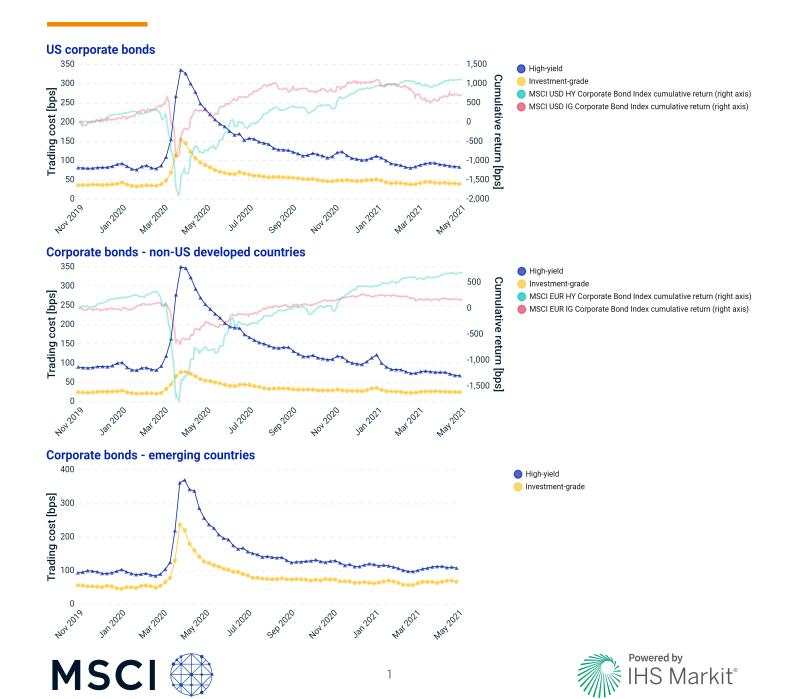
Data through April 29, 2021

Monthly report highlighting the behavior of key liquidity indicators in global markets

Corporate bonds liquidity - Cost of forced selling of USD 10 million

- · After the modest increase that was observed in March, corporate bond transaction costs have slightly decreased in April.
- The depth of the market has also increased in developed countries for both investment-grade and high-yield corporate bonds.
- The observed transaction costs for U.K. high-yield corporate bonds are significantly lower than their levels before Brexit and before the COVID-19 crisis.

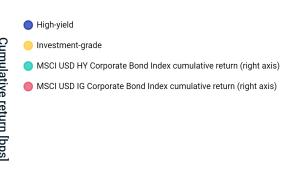


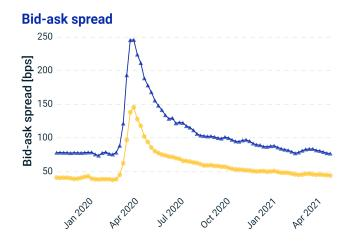
Data through April 29, 2021

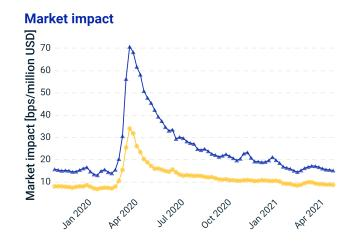
Monthly report highlighting the behavior of key liquidity indicators in global markets

US corporate bonds

















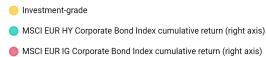
Data through April 29, 2021

Monthly report highlighting the behavior of key liquidity indicators in global markets

Corporate bonds - non-US developed countries

Cost of forced selling of USD 10M in one trading day

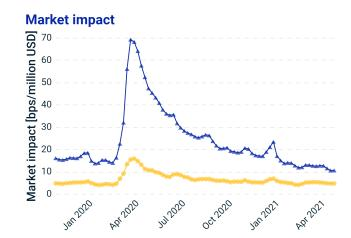




High-yield

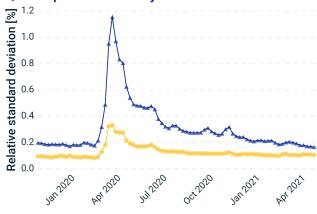
Bid-ask spread





Depth at best price









Data through April 29, 2021

Monthly report highlighting the behavior of key liquidity indicators in global markets

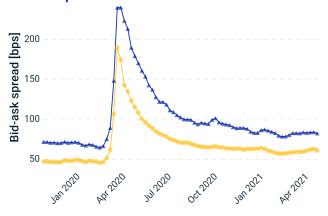
Corporate bonds - emerging countries

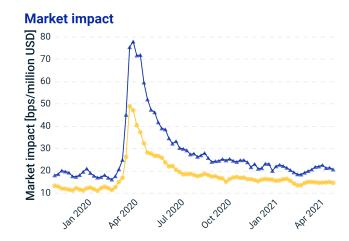






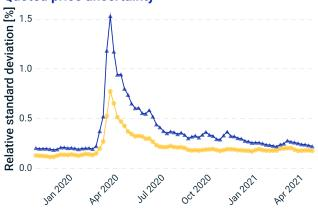
Bid-ask spread





Depth at best price





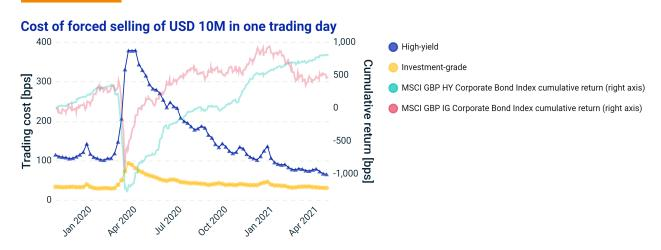


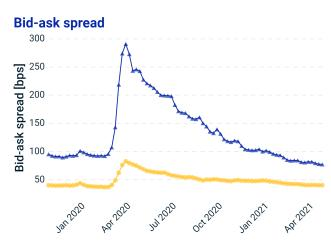


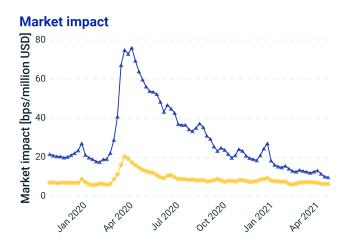
Data through April 29, 2021

Monthly report highlighting the behavior of key liquidity indicators in global markets

Corporate bonds - United Kingdom













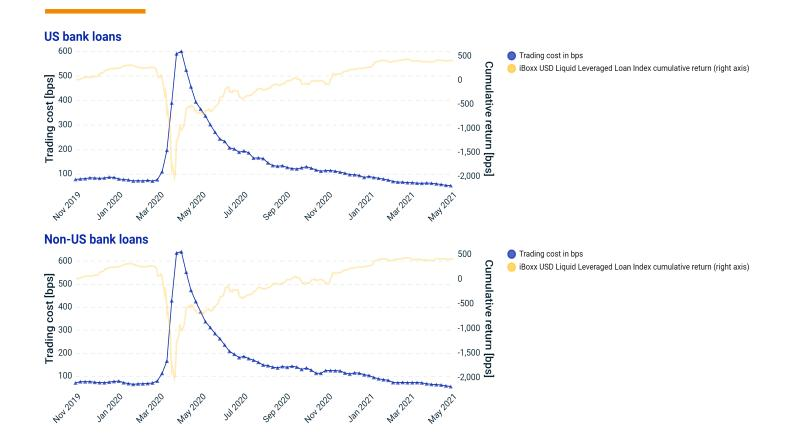


Data through April 29, 2021

Monthly report highlighting the behavior of key liquidity indicators in global markets

Bank loans liquidity - Cost of forced selling of USD 10 million

- Transaction costs for both U.S. and non-U.S. bank loans have continued to decrease slowly over the past month to below their pre-COVID crisis levels.
- The market depth has increased significantly for both U.S. and non-U.S. bank loans with larger typical quoted sizes observed.
- The quoted-price uncertainty has also decreased to below pre-crisis levels across all regions.







Data through April 29, 2021

Monthly report highlighting the behavior of key liquidity indicators in global markets

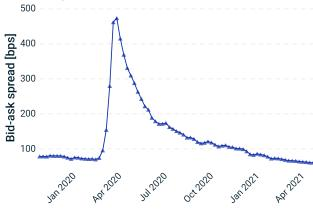
US bank loans

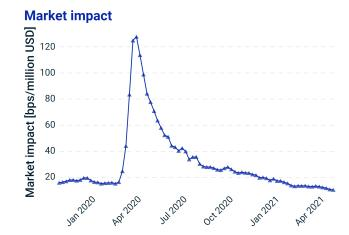
Cost of forced selling of USD 10M in one trading day





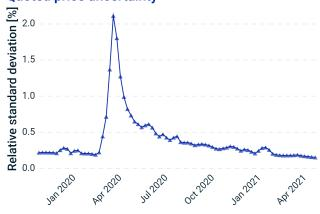
Bid-ask spread





Depth at best price









Data through April 29, 2021

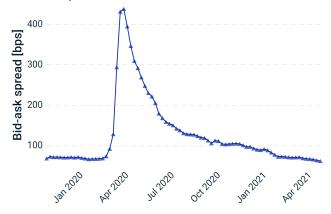
Monthly report highlighting the behavior of key liquidity indicators in global markets

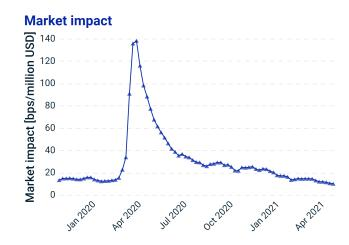
Non-US bank loans



iBoxx USD Liquid Leveraged Loan Index cumulative return (right axis)

Bid-ask spread





Depth at best price







