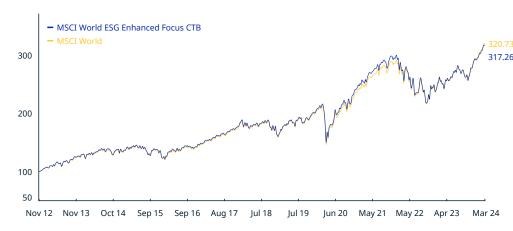
MSCI World ESG Enhanced Focus CTB Index (USD)

The MSCI World ESG Enhanced Focus CTB Index is based on the MSCI World Index, its parent index, and includes large and mid-cap securities across 23 Developed Markets (DM)* countries. The index is designed to maximize exposure to positive environmental, social and governance (ESG) factors while reducing the carbon equivalent exposure to carbon dioxide (CO2) and other greenhouse gases (GHG) as well as their exposure to potential emissions risk of fossil fuel reserves by thirty percent (30%). The Index also aims to maintain risk and return characteristics similar to those of its underlying market capitalization weighted index (the MSCI World Index). Additionally, the index aims to exceed the minimum technical requirements laid out for EU Climate Transition Benchmarks in the EU Delegated Acts.

For a complete description of the index methodology, please see Index methodology - MSCI.

CUMULATIVE INDEX PERFORMANCE — NET RETURNS (USD) (NOV 2012 – MAR 2024)



ANNUAL PERFORMANCE (%)

MSCI World ESG Enhanced Focus CTB	MSCI World
22.78	23.79
-20.19	-18.14
22.34	21.82
17.59	15.90
28.36	27.67
-8.95	-8.71
22.19	22.40
7.68	7.51
-0.83	-0.87
4.90	4.94
27.87	26.68
	22.78 -20.19 22.34 17.59 28.36 -8.95 22.19 7.68 -0.83 4.90

INDEX PERFORMANCE - NET RETURNS (%) (MAR 29, 2024)

FUNDAMENTALS (MAR 29, 2024)

					ANNUALIZED							
	1 Mo	3 Мо	1 Yr	YTD	3 Yr	5 Yr	10 Yr N	Since lov 30, 2012	Div Yld (%)	P/E	P/E Fwd	P/BV
MSCI World ESG Enhanced Focus CTB	2.80	8.02	23.23	8.02	7.21	11.71	9.18	10.72	1.92	22.31	19.10	3.46
MSCI World	3.21	8.88	25.11	8.88	8.60	12.07	9.39	10.83	1.82	21.97	18.72	3.36

INDEX RISK AND RETURN CHARACTERISTICS (NOV 30, 2012 - MAR 29, 2024)

				ANNUALIZED STD DEV (%) 2		SHARPE RATIO 2,3				MAXIMUM DRAWDOWN		
	Beta	Tracking Error (%)	Turnover (%) 1	3 Yr	5 Yr	10 Yr	3 Yr	5 Yr	10 Yr	Since Nov 30, 2012	(%)	Period YYYY-MM-DD
MSCI World ESG Enhanced Focus CTB	1.01	0.73	29.90	17.43	18.23	15.04	0.34	0.59	0.57	0.69	33.58	2020-02-12-2020-03-23
MSCI World	1.00	0.00	2.29	17.04	18.07	14.91	0.42	0.61	0.58	0.70	34.03	2020-02-12-2020-03-23
	1 Last	12 months	Based on monthly net returns data Based on NY FED Overnight SOFR from Sep 1 2021 & on ICE LIBOR 1M prior that date					on ICE LIBOR 1M prior that date				



MSCI World ESG Enhanced Focus CTB Index (USD)

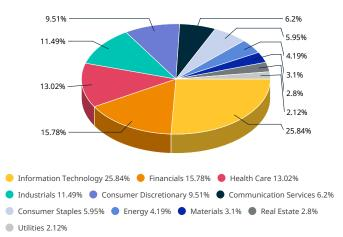
INDEX CHARACTERISTICS

	MSCI World ESG Enhanced Focus CTB	MSCI World				
Number of	1,339	1,465				
Constituents						
	Weight (%)					
Largest	4.94	4.57				
Smallest	0.00	0.00				
Average	0.07	0.07				
Median	0.01	0.02				

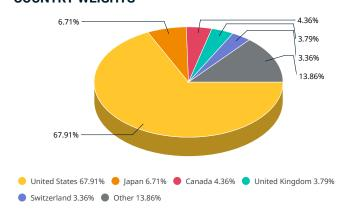
TOP 10 CONSTITUENTS

	Index Wt. (%)	Parent Index Wt. (%)	Sector
MICROSOFT CORP	4.94	4.57	Info Tech
NVIDIA	3.61	3.44	Info Tech
APPLE	3.55	3.88	Info Tech
AMAZON.COM	2.38	2.58	Cons Discr
ALPHABET C	1.28	1.21	Comm Srvcs
META PLATFORMS A	1.25	1.66	Comm Srvcs
TEXAS INSTRUMENTS	1.06	0.24	Info Tech
LILLY (ELI) & COMPANY	1.05	0.97	Health Care
ALPHABET A	0.96	1.37	Comm Srvcs
UNITEDHEALTH GROUP	0.93	0.70	Health Care
Total	21.02	20.62	

SECTOR WEIGHTS



COUNTRY WEIGHTS



The MSCI World ESG Enhanced Focus CTB Index was launched on Jan 15, 2019. Data prior to the launch date is back-tested test (i.e. calculations of how the index might have performed over that time period had the index existed). There are frequently material differences between back-tested performance and actual results. Past performance – whether actual or back-tested – is no indication or guarantee of future performance.



^{*} DM countries include: Australia, Austria, Belgium, Canada, Denmark, Finland, France, Germany, Hong Kong, Ireland, Israel, Italy, Japan, Netherlands, New Zealand, Norway, Portugal, Singapore, Spain, Sweden, Switzerland, the UK and the US.

MAR 29, 2024 Index Factsheet

ABOUT MSCI

MSCI is a leading provider of critical decision support tools and services for the global investment community. With over 45 years of expertise in research, data and technology, we power better investment decisions by enabling clients to understand and analyze key drivers of risk and return and confidently build more effective portfolios. We create industry-leading research-enhanced solutions that clients use to gain insight into and improve transparency across the investment process. To learn more, please visit www.msci.com.

The information contained herein (the "Information") may not be reproduced or redisseminated in whole or in part without prior written permission from MSCI. The Information may not be used to verify or correct other data, to create indexes, risk models, or analytics, or in connection with issuing, offering, sponsoring, managing or marketing any securities, portfolios, financial products or other investment vericles. Historical data and analysis should not be taken as anindication or guarantee of any future performance, analysis, forecast or prediction. None of the Information or MSCI index or other product or service constitutes an offer to buy or sell, or a promotion or recommendation of, any security, financial instrument or product or trading strategy. Further, none of the Information or any MSCI index is intended to constitute investment advice or a recommendation to make (or refrain from making) any kind of investment decision and may not be relied on as such. The Information is provided "as is" and the user of the Information assumes the entire risk of any use it may make or permit to be made of the Information. NONE OF MSCI INC. OR ANY OF ITS SUBSIDIARIES OR ITS OR THEIR DIRECT OR INDIRECT SUPPLIERS OR ANY THIRD PARTY INVOLVED IN THE MAKING OR COMPILING OF THE INFORMATION (EACH, AN "MSCI PARTY") MAKES ANY WARRANTIES OR REPRESENTATIONS AND, TO THE MAXIMUM EXTENT PERMITTED BY LAW, EACH MSCI PARTY HEREBY EXPRESSLY DISCLAIMS ALL IMPLIED WARRANTIES, INCLUDING WARRANTIES OR MERCHANTABILITY AND FITNESS FOR A PARTICULAR PURPOSE.WITHOUT LIMITING ANY OF THE FOREGOING AND TO THE MAXIMUM EXTENT PERMITTED BY LAW, IN NO EVENT SHALL ANY OF THE MSCI PARTIES HAVE ANY LIABILITY OF SUCH DAMAGES. The foregoing shall not exclude or limit any liability that may not by applicable law be excluded or limited.

© 2024 MSCI Inc. All rights reserved.

