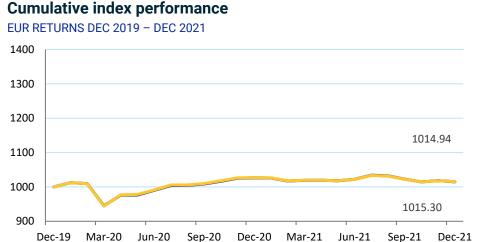
MSCI EUR IG Climate Paris Aligned Corporate Bond Index

The MSCI Fixed Income Climate Paris Aligned Indexes are designed to support investors seeking to reduce their exposure to transition and physical climate risks and who wish to pursue opportunities arising from the transition to a lower-carbon economy while aligning with the Paris Agreement requirements. The MSCI Fixed Income Climate Paris Aligned Indexes incorporate the TCFD recommendations and are designed to exceed the minimum standards of the EU Paris-Aligned Benchmark.



MSCI EUR IG CLIMATE PARIS ALIGNED CORP BOND ——MSCI EUR IG CORPORATE BOND



Year	MSCI EUR IG Climate Paris Aligned Corp Bond	MSCI EUR IG Corporate Bond
2021	-1.14	-1.17
2020	2.66	2.73

Index performance

EUR RETURNS (%) DECEMBER 31, 2021

					ANNUALIZED RETURN			
Index	1 Month	3 Months	1 Year	Year to Date	3 Years	5 Years	Since Dec 31, 2019	
MSCI EUR IG Climate Paris Aligned Corporate Bond	-0.31	-0.75	-1.14	-1.14	NA	NA	0.74	
MSCI EUR IG Corporate Bond	-0.23	-0.7	-1.17	-1.17	NA	NA	0.76	

Index risk and return characteristics

DECEMBER 31, 2021

			ANNUALIZED STD. DEVIATION (%)				RISK RETURN RATIO (%)					
Index	Tracking Error (%)	Turnover * (%)	3 Years	5 Years	10 Years	Since Dec 31, 2019	3 Years	5 Years	10 Years	Since Dec 31, 2019	Max Drawdown	Max Drawdown Period
MSCI EUR IG Climate Paris Aligned Corporate Bond	0.15	57.97	NA	NA	NA	3.07	NA	NA	NA	0.24	7.77	2020-02-25 2020-03-25
MSCI EUR IG Corporate Bond	-	22.07	NA	NA	NA	3.10	NA	NA	NA	0.25	7.91	2020-02-25 2020-03-25
*I ast 12 months												

The MSCI EUR IG Climate Paris Aligned Corporate Bond Index was launched on April 15, 2021. Data prior to the launch date is back-tested data (i.e., calculations of how the index might have performed over that time period had the index existed). There are frequently material differences between back-tested performance and actual results. Past performance – whether actual or back-tested – is no indication or guarantee of future performance.

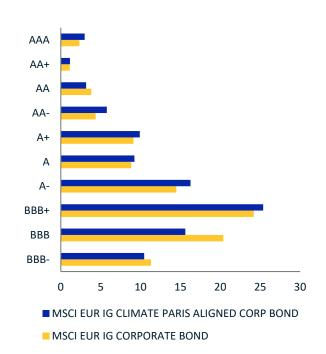


Index Profile

Maturity	# of securities	# of issuers	Market Value EUR (MM)	Coupon*	Price*	Yield to Worst	Effective Duration	Effective Convexity	OAS** (bps)	Weighted Credit Rating
0-3 Years	498	286	4371.29	1.26	102.42	-0.07	1.85	0.04	60.05	A-
3-5 Years	468	288	4218.74	1.25	103.68	0.26	3.75	0.16	79.59	A-
5-7 Years	428	276	3957.02	1.13	103.44	0.49	5.57	0.35	89.86	A-
7-10 Years	386	229	3535.07	1.12	102.41	0.74	7.66	0.67	102.05	A-
10-20 Years	212	123	1937.03	1.41	104.58	1.02	11.85	1.66	110.89	A-
20+ Years	52	35	403.70	2.64	107.52	1.31	11.94	2.64	141.99	A-
Aggregate	2044	495	18422.84	1.25	103.26	0.43	5.47	0.48	96.39	A-

^{*} Par Weighted ** Effective Duration Weighted

Credit Rating Break Down



ESG Metrics

	MSCI EUR IG Climate Paris Aligned Corporate Bond	MSCI EUR IG Corporate Bond
Controversial Weapons (%)	0	0
ESG score	7.2	6.99
Environmental Pillar Score	6.9	6.87
Extreme Weather Climate VaR	-0.21	-0.61
Fossil Fuel Reserves (%)	0	0.06
Governance Pillar Score	5.52	5.22
Green Bonds (%)	0.05	0.05
Green Revenues (%)	8.94	4.51
Social Pillar Score	5.13	5.07
Tobacco (%)	0	0.01
Very Severe Controversies	0	0.02
WACI (Scope 1+2) (t CO2e/\$M Sales)	70.87	126.02
WACI (Scope 1+2+3) (t CO2e/\$M Sales)	538.94	848.46

Top 5 Securities

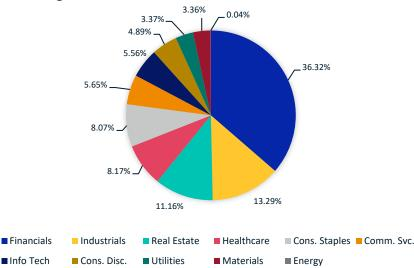
Security Name	Currency	Index Weight (%)	Parent Index Weight (%)	Sector	Security Credit Rating
GE 4.125% Due 2035 EMTN REG S	EUR	0.18	0.04	Industrials	BBB+
UNEDI 0.1% STR DUE 25 NOV 2026	EUR	0.18	0.15	Financials	AA
UNEDI 0.25% STR DUE 25 NOV 2029	EUR	0.18	0.15	Financials	AA
UNEDI 1.25% STR BOND DUE 28MAR2027	EUR	0.17	0.13	Financials	AA
UNEDI 0.25% STR DUE 16 JUL 2035	EUR	0.15	0.13	Financials	AA

Top 5 Issuers

Issuer Name	Index Weight (%)	Parent Index Weight (%)	Sector
UNEDIC	2.39	1.91	Financials
COMPAGNIE DE FINANCEMENT FONCIER SA	1.95	1.29	Financials
BANQUE FEDERATIVE DU CREDIT MUTUEL SA	1.94	1.24	Financials
BPCE SA	1.54	0.94	Financials
GOLDMAN SACHS GROUP INC	1.39	0.97	Financials



Sector Weights



Index Methodology

The MSCI Fixed Income Climate Paris Aligned Indexes are constructed from their corresponding Parent Indexes following an optimization-based approach and aim to exceed the minimum technical requirements laid out in the EU Delegated Act, while aligning with the recommendations of the TCFD. The indexes are designed to align with a 1.5°C climate scenario using the MSCI Climate Value-at-Risk and a "self-decarbonization" rate of 10% year on year. The indexes aim to reduce exposure to physical risk arising from extreme weather events by at least 50% and shift index weight from "brown" to "green" using the MSCI Low Carbon transition score and by excluding categories of fossil-fuel-linked companies.

Furthermore, the indexes also aim to increase the weight of companies which are exposed to climate transition opportunities and reduce the weight of companies which are exposed to climate transition risks. Finally, the indexes seek to reduce the weight of companies assessed as high carbon emitters using scope 1, 2 and 3 emissions and increase the weight of companies with credible carbon reduction targets through the weighting scheme while achieving both a modest active share and a low turnover. The Indexes are rebalanced on a monthly basis to coincide with the monthly index review of the MSCI Corporate Bond Indexes. The pro forma Indexes are in general announced three business days before the effective date of rebalancing.

ABOUT MSCI INC.

MSCI is a leading provider of critical decision support tools and services for the global investment community. With over 50 years of expertise in research, data, and technology, we power better investment decisions by enabling clients to understand and analyse key drivers of risk and return and confidently build more effective portfolios. We create industry-leading research-enhanced solutions that clients use to gain insight into and improve transparency across the investment process. To learn more, please visit www.msci.com.

The information contained herein (the "Information") may not be reproduced or redisseminated in whole or in part without prior written permission from MSCI. The Information may not be used to verify or correct other data, to create indexes, risk models, or analytics, or in connection with issuing, offering, sponsoring, managing or marketing any securities, portfolios, financial products or other investment vehicles. Historical data and analysis should not be taken as an indication or guarantee of any tuture performance, analysis, forecast or prediction. None of the Information or MSCI index or other product or service constitutes an offer to buy or sell, or a promotion or recommendation of, any security, financial instrument or product or trading strategy. Further, none of the Information or any MSCI index is intended to constitute investment advice or a recommendation to make (or refrain from making) any kind of investment decision and may not be relied on as such. The Information is provided "as is" and the user of the Information assumes the entire risk of any use it may make or permit to be made of the Information. NONE OF MSCI INC. OR ANY OF ITS SUBSIDIARIES OR ITS OR THEIR DIRECT OR INDIRECT SUPPLIERS OR ANY THIRD PARTY INVOLVED IN THE MAKING OR COMPILING OF THE INFORMATION (EACH, AN "MSCI PARTY") MAKES ANY WARRANTIES OR REPRESENTATIONS AND, TO THE MAXIMUM EXTENT PERMITTED BY LAW, EACH MSCI PARTY HEREBY EXPRESSLY DISCLAIMS ALL IMPLIED WARRANTIES, INCLUDING WARRANTIES OF MERCHANTABILITY AND FITNESS FOR A PARTICULAR PURPOSE. WITHOUT LIMITING ANY OF THE FOREGOING AND TO THE MAXIMUM EXTENT PERMITTED BY LAW, IN NO EVENT SHALL ANY OF THE MSCI PARTIES HAVE ANY LIABILITY REGARDING ANY OF THE INFORMATION FOR ANY DITHER DAY LIABILITY OF SUCH DAMAGES.

The foregoing shall not exclude or limit any liability that may not by applicable law be excluded or limited.

©2022 MSCI Inc. All rights reserved

