

MSCI Corporate Sustainability Insights





Please refer to the disclaimer at the end of this document

Why Choose MSCI?

Leadership in Climate Data & Analytics

Climate Data Provider to 44 of the World's Top 50 Asset Managers¹

900+ Climate Change Metrics, Covering **10,000+** Issuers²

Leadership in ESG Ratings and Data

#1 ESG Data and Research Provider ⁴

2,650+ MSCI ESG Research Clients⁵ globally with coverage of **17,500+** Issuers and **750,000+** Securities

Leadership in ESG Indexes

Leadership in

Climate Indexes

#1 ESG Index Provider by Equity ETF Assets Linked to its ESG Indexes⁶

#1 Climate Index Provider by Equity Assets Linked to its Climate Indexes³

\$USD 579 billion are benchmarked to MSCI ESG & Climate Equity Indexes³

Our Solutions and Competitive Edge

- Over 34 years experience in objectively measuring and modeling ESG characteristics¹
- 580+ ESG experts and technologists providing the most efficient investment signals
- 1500+ MSCI ESG equity and fixed income indexes²
- Extensive set of solutions for ESG and Climate integration
- Deep integration across MSCI products catering to the investment value chain



¹ MSCI ESG Research's climate solutions are used by 44 of the top 50 world's largest Asset Managers as determined by Willis Towers Watson report "The world's largest 500 asset managers, Joint study with Pensions & Investments." AUM and rankings calculated as of December 2020. Report published October 2021. MSCI Clients as of December 2021; 4500 cores: MSCI ESG Research as of February 2022 ⁹ Data as of 30^m June 2021, based on eVestment for Institutional funds, Morningstar for Retail funds and Refinitiv Universe for ETE 4 UBS Report published 2/16/2021 "Is the ESG Data and Services TAM Expanding" Who is Capitalizing on the Trend ?"-Survey data from 35 Mutual funds, 18 Hedge funds, 9 pension funds, 63 Wealth Management (High Net Worth), and 48 Long-only institutional investors. ¹ To calculate the number of clients, we use the shipping address of the ultimate customer utilizing the product, which counts affiliates, user locations or business units within a single organization as separate clients; As of December 2021. ⁹ Data based on Refinitiv Universe as of December 2021. In your privary listings, and not cross-listings. ⁷ As of September 2021 MSCI ESG and climater atrings, research and data are produced by MSCI ESG Research LLC, a subsidiary of MSCI Inc. MSCI ESG Indexes, Analytics and Real Estate are products of MSCI Inc. MSCI ESG Research LLC, MSCI Indexes are administered by MSCI Limited (UK). As of September 2021

Introducing MSCI ESG Research

First ESG provider to assess companies based on industry financial materiality¹



3

The Context



Stakeholder capitalism:

Regulators, customers, employees, suppliers, investors and other stakeholders demand evidence of action on social and environmental challenges.



Beyond commitments & targets: Stakeholders are now expecting actions and tangible results. Companies need access to the right data to account for progress and results on their sustainability journey.



Avoiding climate catastrophe: Global emissions need to be cut by 45 percent by 2030. But the Paris Agreement of 1.5°C goal is in danger of slipping out of reach. More than half of listed companies align with future warming greater than 2°C*.



What Does That Mean for Sustainability Leaders?





Corporate Sustainability Insights on MSCI One

Deepen your understanding of your key ESG and Climate exposures



Facilitate your ability to provide updated climate-related disclosures to MSCI, such as emissions and target-setting data Identify and act on disclosure gaps that may exist for your climaterelated data

Gain deeper access into MSCI's leading climate metrics – MSCI Climate Value-at-Risk and Implied Temperature Rise – to better understand your company's exposures and market positioning Better pinpoint the ESG key issues where your company is leading or lagging against industry peers or other specific companies

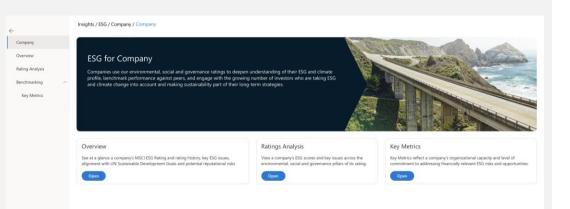
View climate-related risks and opportunities compared with peers, according to the recommendations from the Task Force on Climaterelated Financial Disclosures (TCFD)





How to Use ESG Company

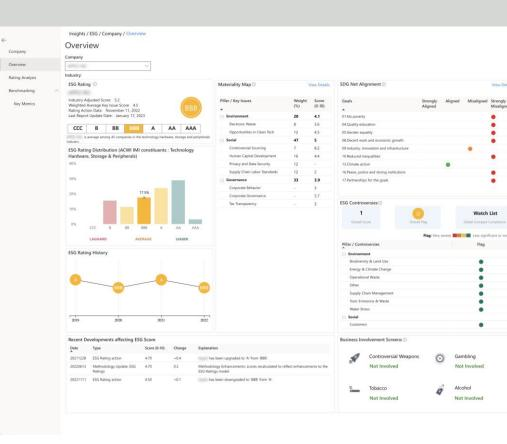
- Shows you ESG key issues to pay attention to and act on
- Visualizes data you can share in presentations with your board
- Enables you to compare your company's performance with peers
- Delivers data to deepen insight that you can use for meetings, reports, and to build your sustainability strategy





ESG Overview

- The ESG Company Overview shows you a broad view of key metrics related to your MSCI ESG Rating
- You can view your company's ESG Rating history and track your progress over time
- Designed to enable you to look up all the above data for any company





Ratings Analysis

- The Rating Analysis section of the tool enables you to drill down into the pillars and key issues of your ESG Rating
- View the key issues that have been identified for your company
- Look up the above data for any other company

Rating Analysis View Pillar and Key Issue Scores for the Environmental, Social and Ge Company	overnance Pillars of the company's top-level MSCI ESG Rating.			
Industry: Adjusted Score 5.2	Industry Minimum Score 2.9	Industry Maximum Score 6.0	Weighted Average K	ey Issue Sco
For information on how to interpret scoring for each pillac please refer	r to "ESG Ratings Methodology," MSCI ESG Research, October 2022.	available, born		(
Rating Drill Down			ast report update : Jan 17,2023	III I
STORATOR CONTRACTORS				
Pillar / Key Issues			Score	
Environment			4.1	
Electronic Waste Key Issue Score			3.6	
Financing Environmental Impact Key Issue Score			0	
Opportunities in Clean Tech Key Issue Score			4.5	
Product Carbon Footprint Key Issue Score				
Water Stress Key Issue Score			10	
Social			5	
Access to Finance Key Issue Score			(a.)	
Chemical Safety Key Issue Score			7.3	
Controversial Sourcing Key Issue Score			8.2	
3 Human Capital Development Key Issue Score			4.4	
E Labor Management Key Issue Score			1	
Opportunities in Nutrition & Health Key Issue Score				
Responsible Investment Key Issue Score			S	
Supply Chain Labor standards Key Issue Score			2	
Governance			3.9	
Corporate Behavior Deductions			-2.7	
Corporate Governance Deductions			-3.4	



Overview

Rating Analys Benchmarkin

Key Metrie

Benchmarking

- The Benchmark section enables you to compare your performance against your industry peers
- Data visualizations provide an engaging overview of your peers' performances compared to your own
- Ability to see peers' individual key issues
- Access to valuable insights and trends in your industry or the broader sustainability market

any Name	GICS [®] ind	dustry*		ESG R	iting		Scores		ESG Rating	Pillar Scores	Con	troversy Flag
Copposition	Trading Cor	mpanies & Distribu	tors	0			7.8	1.0		1 74 72	0	
er Coperation	Trading Cor	mpanies & Distribu	tors	0			83 70			2 78 89	6	
and Companying	Trading Cor	npanies & Distribu	tors	0		-	83 51				0	
8-05.00	Trading Cor	mpanies & Distribu	tors	•		-	7,1 6.7			7.0	0	
	Trading Cor	mpanies & Distribu	tors	0			4.1 57		- 1		0	
	Trading Cor	npanies & Distribu	tors	0			49 52		13	1.44	0	
riality Map 🛈												
ame	and the second									· · · · · · · · · · · · · · · · · · ·	100000000 100	C
Issues		1 (%) Score (0-10)										Score (0-10)
nt	30	6.1	31	6.2	37	5	25	4.5	37	5.1	23	7.1
ties in Clean Tech	15	6.1	16	6.1	19	6.2	13	4.5	19	6.7	23	7.1
rial Sourcing	15	6	15	6.4	18	3.7	12	4.5	18	3.5	1	
Safety	35	9.2	31	7.8	19	7.9	41 12	7	19	5.4	23	8.5
d Safety adety and Qua e e e e e e e e e e e e e e e e e e e		Peer Rati	ng Momentu	im								
							2020			2021		



Insight

Key N

How to Use Climate Company

- Shows you key climate metrics to pay attention to and take-action on
- Visualizes data you can share in presentations with your board
- Enables you to compare your company's performance with peers
- Provides data and insight you can use for your sustainability and TCFD reporting

Insights / Climate / Company Climate Company

Company

Climate VaR Explorer

Net-Zero Tracker

Climate Scenario Anal.

Mapping physical risk Strategy & Risk Mana.

Advanced Search Climate Scenario Anal

Mapping physical risk

Data Catalog

Benchmarking

MSCI Climate Company allows owners and managers of assets; companies and other market participants to deepen insight into climate data from MSCI ESG Research. Climate Company is designed to help clients visualize and compare:

- Greenhouse gas emissions for more than 11,600 listed companies globally
- Corporate leaders and laggards based on their carbon footprint, decarbonization targets and projected emissions pathways
- Implied Temperature ... The possible financial impact of climate transition and physical risk for listed companies based on a series of industry-standard scenarios
 - Listed companies based on their management of climate transition risk

Clients can also visualize answers to queries about how listed companies compare industry peers that draw on the depth MSCI ESG Research's climate data sets as well as search our catalog of climate data.

Climate and net-zero solutions for investors

managing climate-related risks, identifying low-carbon

opportunities and reporting.

Learn more

Technology-enabled tools and data for measuring financed

emissions, aligning your portfolio with global climate targets,

Explore additional resources from MSCI



Enabling sustainable investing

Learn more

By driving the transition to an economy that removes as much greenhouse gas as it puts in, investors and companies can manage emerging itsis, identify new opportunities and align their portfolios and businesses with a net-zero world.



ESG and climate solutions for companies

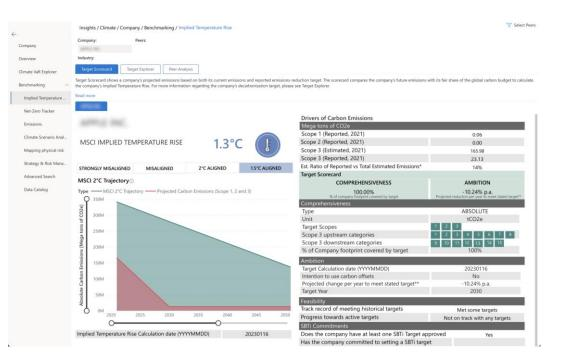
Data and analytics for insight into financially relevant ESG and climate risk, benchmarking performance against peers and making the case for sustainably linked financing and climatefocused capital.

Learn more



Implied Temperature Rise

- Get access to your climate profile* and climate data. View your Implied Temperature Rise (ITR) and Climate Target Scorecard to understand your alignment with global goals and key drivers of carbon emissions
- View your reported or estimated Scope 1, 2 and 3 emissions, target ambition, feasibility, and SBTi commitments





Target Explorer

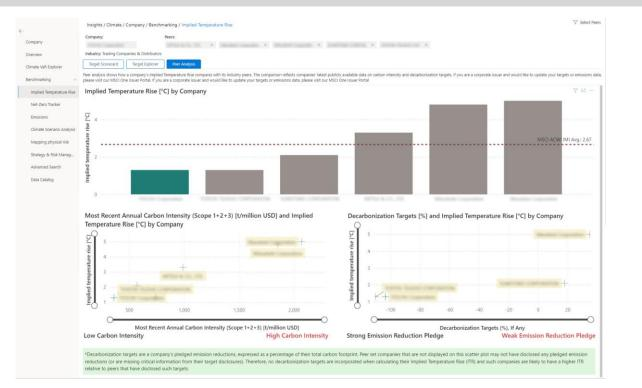
- The Target Explorer provides an overview of how MSCI ESG Research assesses your climate targets
- View your disclosure gaps sufficient, insufficient, as well as conflicting targets - and understand their impact on your ITR and other MSCI climate models

	magnar, canater, company /	Benchmarking / Implied Temperature R										
	Company: Peers	ĸ										
	12712-242											
	Industry:											
IT.	Target Scorecard Target Exp	olorer Peer Analysis										
~	Target Explorer displays publicly available data about a company's decarbonization target. MSCI ESG Research reviews corporate climate targets based on the sufficiency of data disclosed, with the goal of identifying emissions or targets that have I MSCI ESG Research incorporate stata from corporate targets in its Implied Imprenture Rise model based on an assessment of greenhouse gas emissions by scope that the company aims to reduce. If you are a corporate issue on MSCI escape to the sufficiency of data disclosed, with the goal of identifying emissions or targets that have I own targets of emissions data, places view of MSCI escapes contal.											
iture		Hat our made one sause portail										
	Targets Included		Targets Excluded ①									
	Sufficient Target Disclosure	Imputed Target Disclosure	Insufficient Target Disclosure	Conflicting Targets		Inactive Targets		Energy Targets				
Anal	These are the targets	Some crucial data gaps	Crucial target data are	0 Targets depriorit			e not active and	Energy efficiency and				
al risk	 considered 	Were filled-in by MSCI ESG Research	4 missing	 because of other targets available 		O therefore	not considered	consumption targets which are not consider				
Mana	All Targets (13)											
10	All largets (15)											
	Target Description			Target ID	Target Yea	r Target Baseline	Target Base Yes	ar Target metric unit				
	commits to reduce absolu	ute combined scope 1, 2 and 3 GHG emissions 6	2% by FY2030 from a FY2019 base year.	IID00000002157615-9	2030	25100000	2019	tCO2e				
	Scope 1 2 3 emissions reduction targ	get for 61.7 percent by 2030 relative to ou	r 2019 emissions.	HD00000002157615-11	2030	25100000	2019	tCO2e				
	also commits to continue annu	ually sourcing 100% renewable electricity throug	h FY2030.	#D00000002157615-10	2030	N/A	2019	Other				
		uction through low-carbon design, energy efficie develop/invest in innovative carbon removal solu		IID00000002157615-5	2030	N/A	2015	tCO2e				
	We also set a new goal to become ca	arbon neutral for our entire carbon footprint by	2030	IID00000002157615-17	2030	N/A	N/A	tCO2e				
	Increase to 4 gigawatts of additional	renewable energy to our supply chain by 2020 f	rom 2015	IID00000002157615-18	2020	0	2015	Other				
	power 100% of global facilities with 1	100% renewable energy	IID00000002157615-7	2019	24	2011	Other					
	Reduce emissions by 75% through lo	ow-carbon design, energy efficiency, renewable e	nergy and direct emissions abatement	IID00000002157615-4	2030	38400000	2015	tCO2e				
		t-based)		IID00000002157615-2	2020	160400	2012	tCO2e				
	Reduce Scope 1+2 emissions (market			HD00000002157615-3	2036	160400	2012	tCO2e				
	Reduce Scope 1+2 emissions (marke Reduce Scope 1+2 emissions (marke	t-based)		15000000000000131013-3								
				HD000000002157615-6	2019	154270	2011	tCO2e				
	Reduce Scope 1+2 emissions (market Reduce Scope 2 emissions (market-b		hwide, by 2020		2019 2020	154270 0	2011 2015	tCO2e Other				



Implied Temperature Rise Peer Analysis

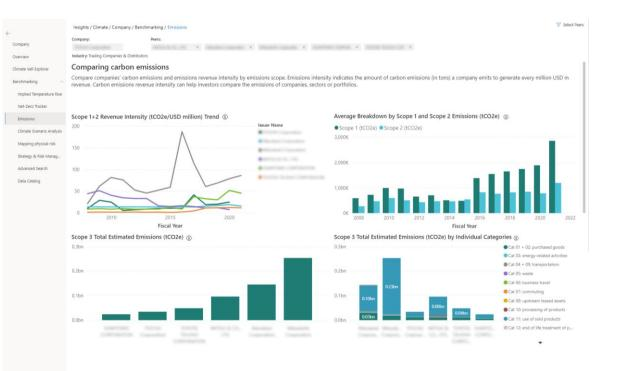
 ITR Peer Analysis is designed to provide you with a view of your performance against your peers across MSCI's climate metrics





Carbon Emissions

 View and benchmark your company's and select peers' Scope 1, Scope 2, and Scope 3 carbon emissions per USD million revenue, including by categories defined by the Greenhouse Gas Protocol





Data Entry Screens

- Companies that are part of MSCI's client coverage universe can access new data entry screens on MSCI One to review and submit their climate-related data, including decarbonization targets, performance, mitigation, and scope 1, 2 and 3 GHG Emissions
- Opportunity to provide updated climate-related disclosure

٨	Home	1	Operate / Data Provisioning / Climate	/ Climate				🗋 Bulk Submit 🛭 🤤 Submission History
let.	Insights		Climate					
	Index	>	William Conservation					
	Risk	•	Laborate Confinements					
	Performance	e				e the data that informs your co		
	Climate	~	To update your company's climate d Click on any field to open it. Read m		elds. which cover information about	your company's climate targets, perform	nance, progress in reducing emissions and greenhouse	gas emissions footprint for each emissions scope.
	Enterprise	a						
	Company	>	✓ Targets					
	ESG	~	Datapoints	Status	Fiscal year	MSCI Value	Issuer value	
	Company	>	SBTI Committed					
8	Design		Climate Change Targets and C	Commitments				
	Index Builder	÷						
	Models		> Performance					
	Developer Community	>	> Mitigation					
	Data Explorer	>	> GHG Emissions					
0°	Operate		"Estimate based on historical averages for the five months en ** MSCI seeks to prioritize data corrections, defined as a corre			CI ESG Research for that data point.		
	Reports							
	Job Management	•						
	Data Provisioning	~						
	Climate							
	ICP	3						
	BarraOne	a :						
					@ 202	MOPLING All Dights Decement Subject to Terms of Lt	a & Disclaimer	

Engage with us

e e-**e**

Connect

with us via the <u>Issuer</u> <u>Communications Portal</u> (ICP)

Learn

more and listen to education tutorials via our <u>ESG Issuer</u> <u>Academy</u> (access via ICP only)

Access

the <u>MSCI ESG</u> <u>Methodology</u> on our website


Subscribe

to our newsletter
ESG & Climate Connect





Thank You!



About MSCI: ESG

About MSCI ESG Research Products and Services

MSCI ESG Research products and services are provided by MSCI ESG Research LLC, and are designed to provide in-depth research, ratings and analysis of environmental, social and governance-related business practices to companies worldwide. ESG ratings, data and analysis from MSCI ESG Research LLC. are also used in the construction of the MSCI ESG Indexes. MSCI ESG Research LLC is a Registered Investment Adviser under the Investment Advisers Act of 1940 and a subsidiary of MSCI Inc.

About MSCI Inc.

MSCI is a leading provider of critical decision support tools and services for the global investment community. With over 50 years of expertise in research, data and technology, we power better investment decisions by enabling clients to understand and analyze key drivers of risk and return and confidently build more effective portfolios. We create industry-leading research-enhanced solutions that clients use to gain insight into and improve transparency across the investment process.

To learn more, please visit <u>www.msci.com</u>.



Contact Us

AMERICAS	3	EUROPE,	MIDDLE EAST & AFRICA	ASIA PAC	IFIC
Americas	+1 888 588 4567 *	Cape Town	+ 27 21 673 0100	China North	10800 852 1032 *
Atlanta	+ 1 404 551 3212	Frankfurt	+ 49 69 133 859 00	China South	n 10800 152 1032 *
Boston	+ 1 617 532 0920	Geneva	+ 41 22 817 9777	Hong Kong	+ 852 2844 9333
Chicago	+ 1 312 675 0545	London	+ 44 20 7618 2222	Mumbai	+ 91 22 6784 9160
Monterrey	+ 52 81 1253 4020	Milan	+ 39 02 5849 0415	Seoul	00798 8521 3392 *
New York	+ 1 212 804 3901	Paris	0800 91 59 17 *	Singapore	800 852 3749 *
San Francisc	o +1 415 836 8800			Sydney	+ 61 2 9033 9333
São Paulo	+ 55 11 3706 1360			Taipei	008 0112 7513 *
Toronto	+ 1 416 628 1007			Thailand	0018 0015 6207 7181 *
* = toll free msci.com <u>clientservice</u> esgclientserv	<u>@msci.com</u> /ice@msci.com			Tokyo	+81 3 5290 1555



The process for submitting a formal index complaint can be found on the index regulation page of MSCI's website at: https://www.msci.com/index-regulation.

Notice and Disclaimer: ESG

This document and all of the information contained in it, including without limitation all text, data, graphs, charts (collectively, the "Information") is the property of MSCI Inc. or its subsidiaries (collectively, "MSCI"), or MSCI 's licensors, direct or indirect suppliers or any third party involved in making or compiling any Information (collectively, with MSCI, the "Information Providers") and is provided for informational purposes only. The Information may not be modified, reverse-engineered, reproduced or redisseminated in whole or in part without prior written permission from MSCI. All rights in the Information are reserved by MSCI and/or its Information Providers.

The Information may not be used to create derivative works or to verify or correct other data or information. For example (but without limitation), the Information may not be used to create indexes, databases, risk models, analytics, software, or in connection with the issuing, offering, sponsoring, managing or marketing of any securities, portfolios, financial products or other investment vehicles utilizing or based on, linked to, tracking or otherwise derived from the Information or any other MSCI data, information, products or services.

The user of the Information assumes the entire risk of any use it may make or permit to be made of the Information. NONE OF THE INFORMATION PROVIDERS MAKES ANY EXPRESS OR IMPLIED WARRANTIES OR REPRESENTATIONS WITH RESPECT TO THE INFORMATION (OR THE RESULTS TO BE OBTAINED BY THE USE THEREOF), AND TO THE MAXIMUM EXTENT PERMITTED BY APPLICABLE LAW, EACH INFORMATION PROVIDER EXPRESSLY DISCLAIMS ALL IMPLIED WARRANTIES (INCLUDING, WITHOUT LIMITATION, ANY IMPLIED WARRANTIES OF ORIGINALITY, ACCURACY, TIMELINESS, NON-INFRINCEMENT, COMPLETENESS, MERCHANTABILITY AND FITHE MAXIMUM EXTENT PERMITTED BY APPLICABLE LAW, EACH INFORMATION PROVIDER EXPRESSLY DISCLAIMS ALL IMPLIED WARRANTIES (INCLUDING, WITHOUT LIMITATION, ANY IMPLIED WARRANTIES OF ORIGINALITY, ACCURACY, TIMELINESS, NON-INFRINCEMENT, COMPLETENESS, MERCHANTABILITY AND FITHE INFORMATION PROVIDER EXPRESSLY DISCLAIMS ALL IMPLIED WARRANTIES (INCLUDING, WITHOUT LIMITATION, ANY IMPLIED WARRANTIES OF ORIGINALITY, ACCURACY, TIMELINESS, NON-INFRINCEMENT, COMPLETENESS, MERCHANTABILITY AND FITHE INFORMATION OF THE INFORMATION.

Without limiting any of the foregoing and to the maximum extent permitted by applicable law, in no event shall any Information Provider have any liability regarding any of the Information for any direct, indirect, special, punitive, consequential (including lost profits) or any other damages even if notified of the possibility of such damages. The foregoing shall not exclude or limit any liability that may not by applicable law be excluded or limited, including without limitation (as applicable), any liability for death or personal injury to the extent that such injury results from the negligence or willful default of itself, its servants, agents or sub-contractors.

Information containing any historical information, data or analysis should not be taken as an indication or guarantee of any future performance, analysis, forecast or prediction. Past performance does not guarantee future results.

The Information should not be relied on and is not a substitute for the skill, judgment and experience of the user, its management, employees, advisors and/or clients when making investment and other business decisions. All Information is impersonal and not tailored to the needs of any person, entity or group of persons.

None of the Information constitutes an offer to sell (or a solicitation of an offer to buy), any security, financial product or other investment vehicle or any trading strategy.

It is not possible to invest directly in an index. Exposure to an asset class or trading strategy or other category represented by an index is only available through third party investable instruments (if any) based on that index. MSCI does not issue, sponsor, endorse, market, offer, review or otherwise express any opinion regarding any fund, ETF, derivative or other security, investment, financial ing strategy that is based on, linked to or seeks to provide an investment return related to the performance of any MSCI index (context), linked Investments"). MSCI makes no representation regarding the advisability of investing in any Index. Etriked Investment swill accurately track index performance or provide positive investment returns. MSCI linc, is not an investment any index. Linked Investments will accurately track index performance or provide positive investment returns. MSCI linc, is not an investment advisor of fluciary and MSCI makes no representation regarding the advisability of investing in any Index. Etriked Investment swill accurately track index performance or provide positive investment returns. MSCI linc, is not an investment advisor of fluciary and MSCI makes no representation regarding the advisability of investing in any Index. Etriked Investment advisor of fluciary and MSCI makes no representation regarding the advisability of investing in any Index. Etriked Investment advisor of fluciary and MSCI makes no representation regarding the advisability of investing in any Index. Etriked Investment advisor of fluciary and MSCI makes no representation regarding the advisability of investing in any Index. Etriked Investment advisor of fluciary and MSCI makes no representation regarding the advisability of investing in any Index. Etriked Investment advisor of fluciary and MSCI makes no representation regarding the advisability of investing in any Index. Etriked Investment advisor of fluciary and MSCI makes no representation regarding the advisability of investing in any Index. Etriked Investment adviso

Index returns do not represent the results of actual trading of investible assets/securities. MSCI maintains and calculates indexes, but does not manage actual assets. Index returns do not reflect payment of any sales charges or fees an investor may pay to purchase the securities underlying the index or Index Linked Investments. The imposition of these fees and charges would cause the performance of an Index Linked Investment to be different than the MSCI index performance.

The Information may contain back tested data. Back-tested performance is not actual performance, but is hypothetical. There are frequently material differences between back tested performance results and actual results avoid by any investment strategy.

Constituents of MSCI equity indexes are listed companies, which are included in or excluded from the indexes according to the application of the relevant index methodologies. Accordingly, constituents in MSCI equity indexes may include MSCI Inc., clients of MSCI or suppliers to MSCI. Inclusion of a security within an MSCI index is not a recommendation by MSCI to buy, sell, or hold such security, nor is it considered to be investment advice.

Data and information produced by various affiliates of MSCI Inc., including MSCI ESG Research LLC and Barra LLC, may be used in calculating certain MSCI indexes. More information can be found in the relevant index methodologies on www.msci.com.

MSCI receives compensation in connection with licensing its indexes to third parties. MSCI Inc.'s revenue includes fees based on assets in Index Linked Investments. Information can be found in MSCI Inc.'s company filings on the Investor Relations section of www.msci.com.

MSCI ESG Research LLC is a Registered Investment Adviser under the Investment Advisers Act of 1940 and a subsidiary of MSCI Inc. Except with respect to any applicable products or services from MSCI ESG Research, neither MSCI nor any of its products or services recommends, endorses, approves or otherwise expresses any opinion regarding any issuer, securities, financial products or instruments or trading strategies and MSCI's products or services are not intended to constitute investment adviser under the Investment adving) any kind of investment decision and may not be relied on as such. Issuers mentioned or included in any MSCI ESG Research materials may include MSCI inc., clients of MSCI or suppliers to MSCI, and may also purchase research or other products or services from MSCI ESG Research. MSCI ESG Research materials, including materials utilized in any MSCI ESG Indexes or other products, have not been submitted to, nor received approval from, the United States Securities and Exchange Commission or any other regulatory body.

Any use of or access to products, services or information of MSCI requires a license from MSCI. MSCI, Barra, RiskMetrics, IPD and other MSCI brands and product names are the trademarks, service marks, or registered trademarks of MSCI or its subsidiaries in the United States and other jurisdictions. The Global Industry Classification Standard (GICS) was developed by and is the exclusive property of MSCI and Standard & Poor's. "Global Industry Classification Standard (GICS)" is a service mark of MSCI and Standard & Poor's.

MIFID2/MIFIR notice: MSCL ESG Research LLC does not distribute or act as an intermediary for financial instruments or structured deposits, nor does it deal on its own account, provide execution services for others or manage client accounts. No MSCL ESG Research product or service supports, promotes or is intended to support or promote any such activity. MSCL ESG Research is an independent provider of ESG data, reports and ratings based on published methodologies and available to clients on a subscription basis. We do not provide custom or one-off ratings or recommendations of securities or other financial instruments upon request.

Privacy notice: For information about how MSCI collects and uses personal data, please refer to our Privacy Notice at https://www.msci.com/privacy-pledge.

